


$TOWER\ UNIT\ 01\ \ {}_{2\ BEDROOM\,/\,2.5\ BATH}$

INTERIOR: 1,401 SF / 130 m²

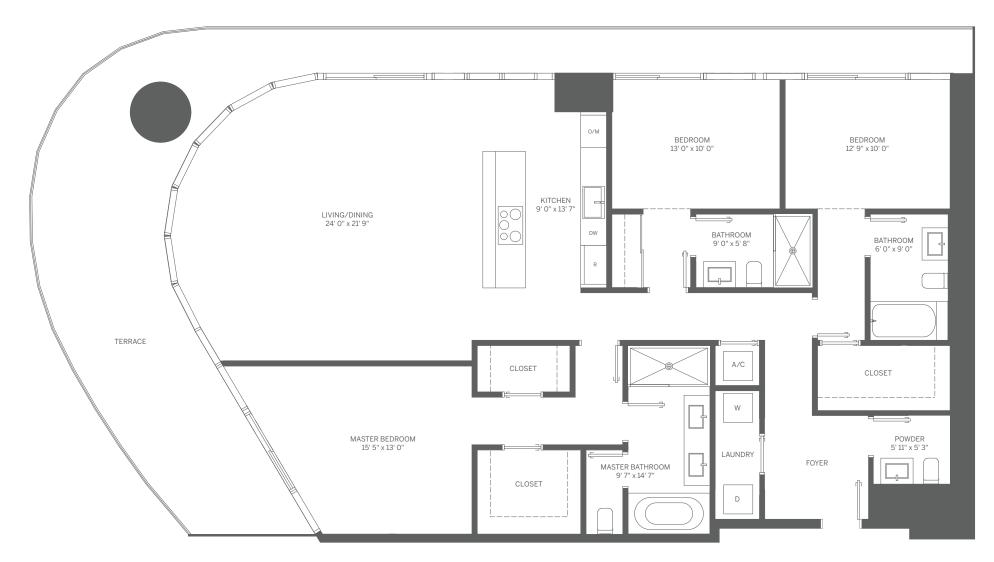
TERRACE: 474 SF / 44 m²

TOTAL: 1,875 SF / 174 m²









TOWER UNIT 02 3 BEDROOM / 3.5 BATH

INTERIOR: 2,025 SF / 188 m²

TERRACE: 628 SF / 58 m²

TOTAL: 2,653 SF / 246 m²









Note: Terrace: 140 SF / 13 m² on Odd Floors Terrace: 211 SF / 20 m² on Even Floors

TOWER UNIT 03 1 BEDROOM / 1.5 BATH

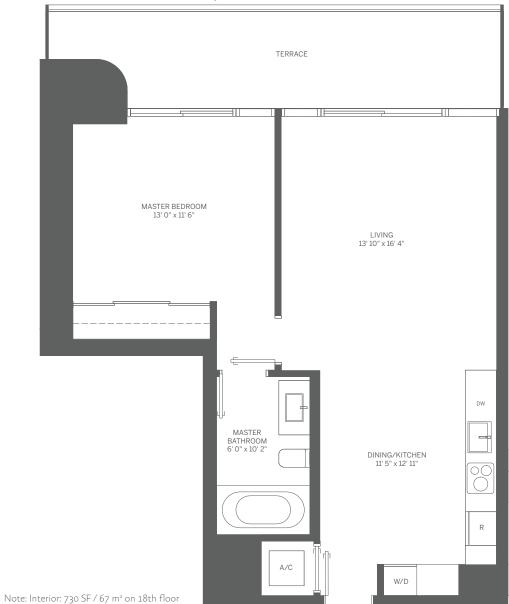
INTERIOR: 901 SF / 84 m²

TERRACE: 140 SF / 13 m²

TOTAL: 1,041 SF / 97 m²









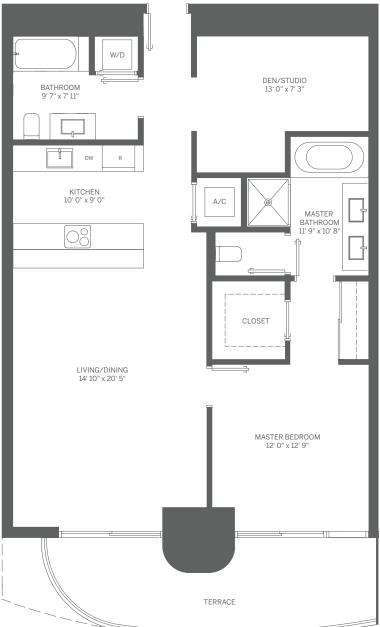
TOWER UNIT 04 1 BEDROOM / 1 BATH

INTERIOR: 737 SF / 68 m²

TERRACE: 178 SF / 17 m² TOTAL: 915 SF / 84 m²









Note: Terrace: 163 SF / 15 $\rm m^2$ on Odd Floors Terrace: 184 SF / 17 $\rm m^2$ on Even Floors

TOWER UNIT 05 1 BEDROOM + DEN / 2 BATH

INTERIOR: 1,107 SF / 103 m²

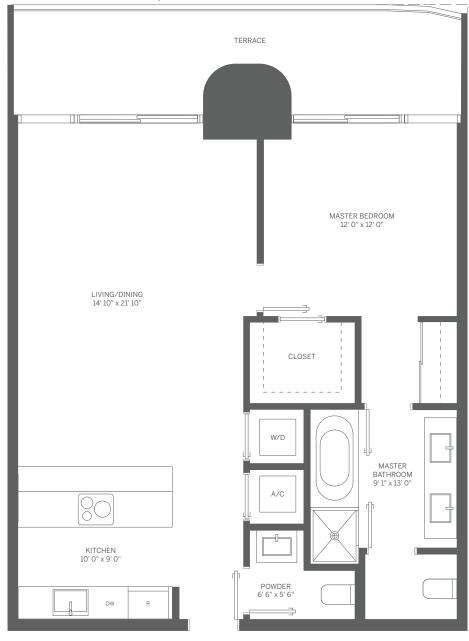
TERRACE: 163 SF / 15 m² TOTAL: 1,270 SF / 118 m²











TOWER UNIT 06 1 BEDROOM / 1.5 BATH

INTERIOR: 898 SF / 83 m²

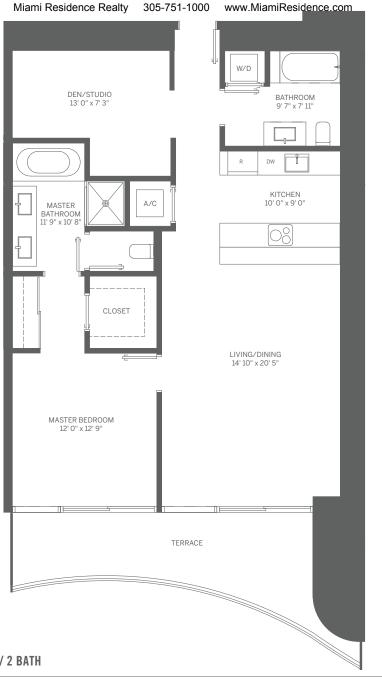
TERRACE: 168 SF / 16 m²

TOTAL: 1,066 SF / 99 m²





N)





TOWER UNIT 07 1 BEDROOM + DEN / 2 BATH

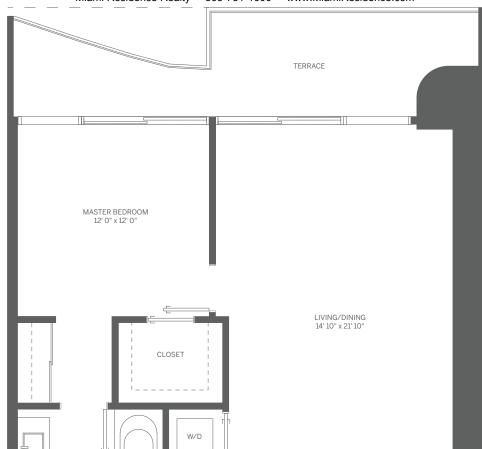
INTERIOR: 1,107 SF / 103 m²

TERRACE: 171 SF / 16 m²

TOTAL: 1,278 SF / 119 m²









TOWER UNIT 08 1 BEDROOM / 1.5 BATH

INTERIOR: 906 SF / 84 m²

TERRACE: 153 SF / 14 m²

MASTER BATHROOM 9'1" x 13'0"

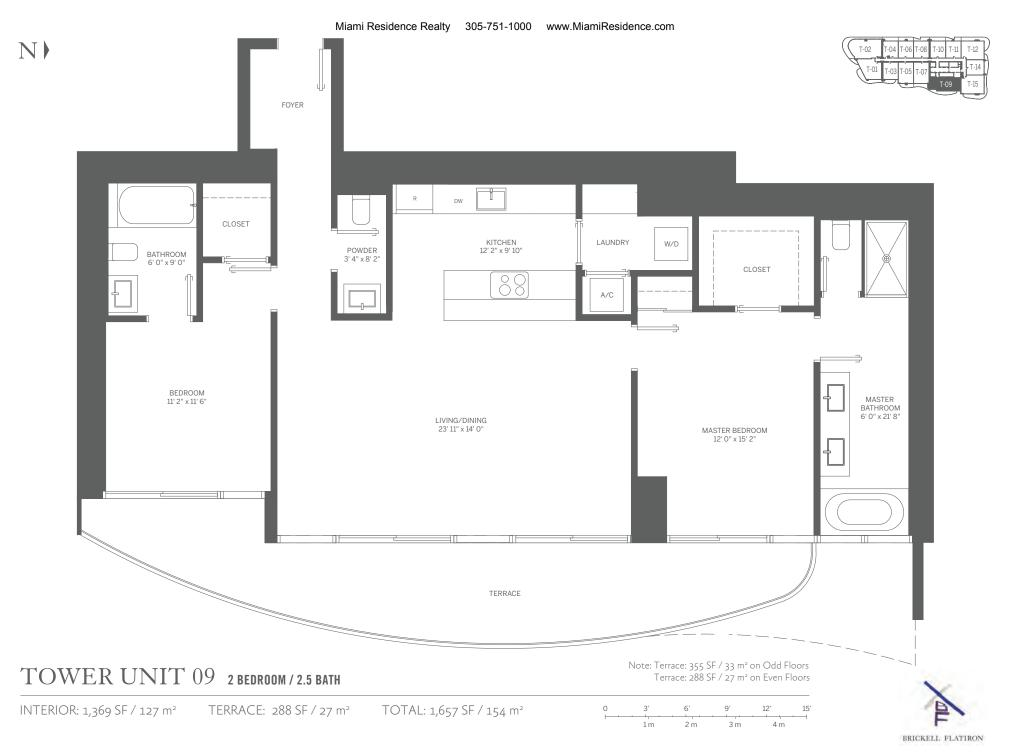
TOTAL: 1,059 SF / 98 m²

POWDER 6' 6" x 5' 6"

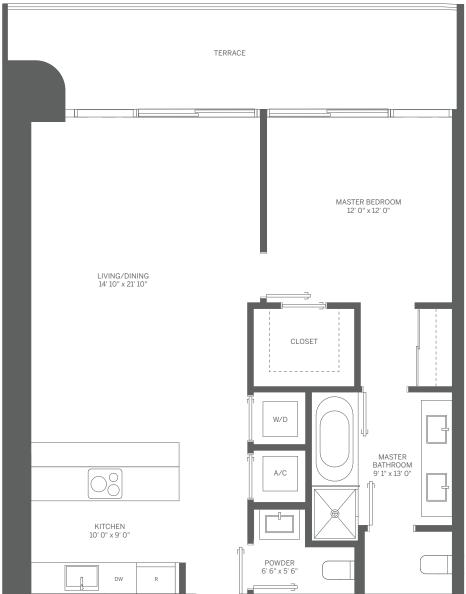


KITCHEN 10' 0" x 9' 0"











TOWER UNIT 10 1 BEDROOM / 1.5 BATH

INTERIOR: 906 SF / 84 m²

TERRACE: 182 SF / 17 m²

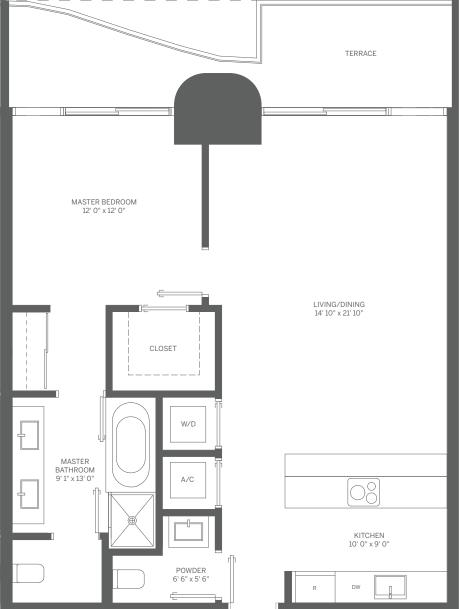
TOTAL: 1,088 SF / 101 m²





N)

Note: Terrace: 175 SF / 16 m² on Odd Floors Terrace: 145 SF / 13 m² on Even Floors





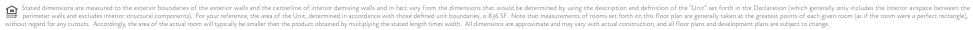
INTERIOR: 906 SF / 84 m²

TERRACE: 145 SF / 13 m²

TOTAL: 1,051 SF / 97 m²











TOWER UNIT 12 2 BEDROOM + DEN / 2.5 BATH

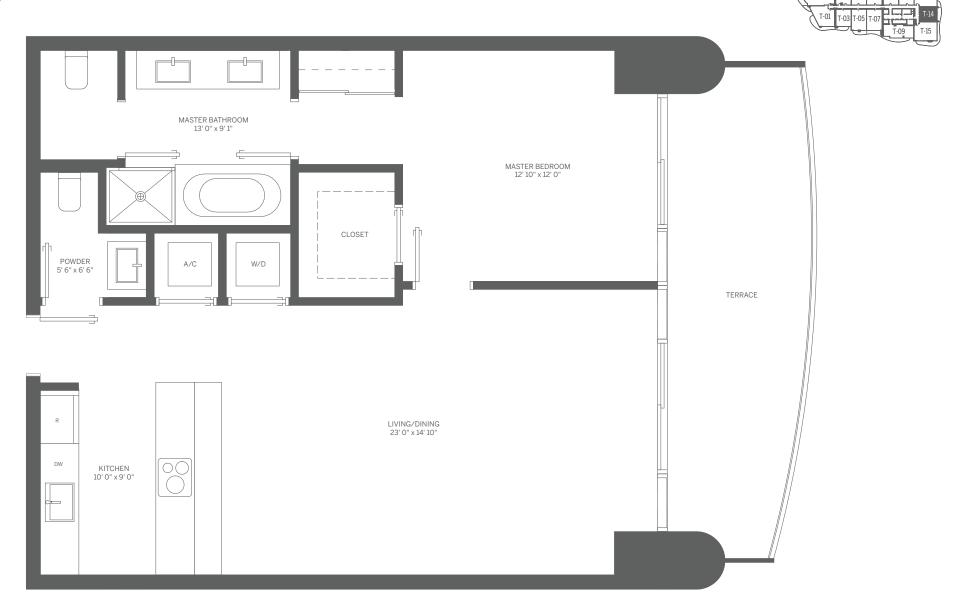
INTERIOR: 1,446 SF / 134 m²

TERRACE: 506 SF / 47 m² TOTAL: 1,952 SF / 181 m²









$TOWER\ UNIT\ 14\ {\tiny 1\ BEDROOM\,/\,1.5\ BATH}$

INTERIOR: 933 SF / 87 m²

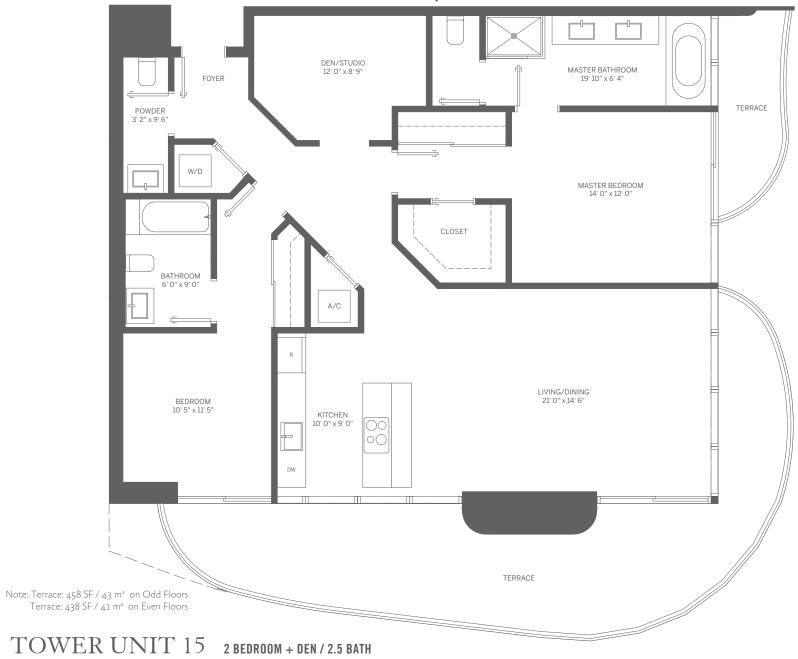
TERRACE: 174 SF / 16 m²

TOTAL: 1,107 SF / 103 m²









INTERIOR: 1,446 SF / 134 m²

TERRACE: 438 SF / 41 m² TOTAL: 1,884 SF / 175 m²

